

DashPass has partnered with Miami-Dade Public Schools to bring your school an automated dismissal safety system. To get started, you will need to have an MDPCS Parent Portal Account. Follow these instructions to get started.

1- You can use the QR code on the right



Sign in

For Apple 💣

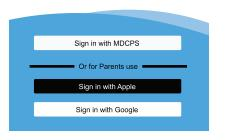
For Google 🕞

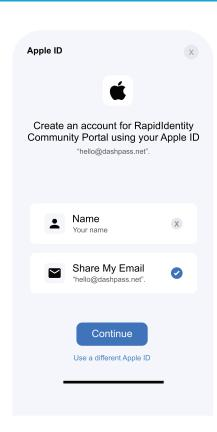


Select your favorite sign in option. Both Apple and Google are supported



Dadeschools Mobile

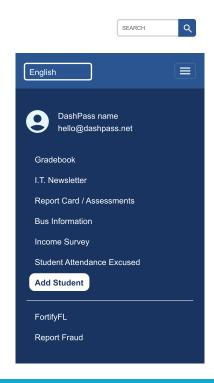




Make sure you select "share my email". If you do not, you will not be able to access DashPass.

Choose an account to continue to RapidIdentity
DashPass name hello@dashpass.net
Use another account
To continue, Google will share your name, email address, language preference, and profile picture with RapidIdentity. Before using this app, you can review RapidIdentity's privacy policy and terms of service.

Click Add Student





Enter your student's ID, and your parent PIN.
You can get these from your school's front desk

Done! In 24 hours, your contact will sync to DashPass Thanks!

